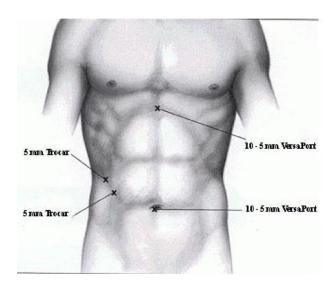
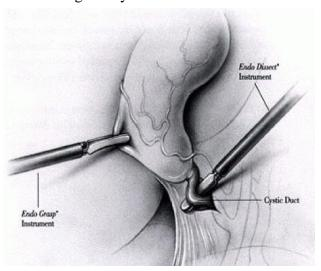
Appendix I Laparoscopic Cholecystectomy Procedures

1. Determination of Port on patient body

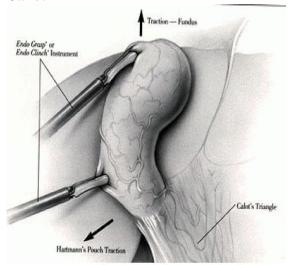


3. Searching for Cystic Duct

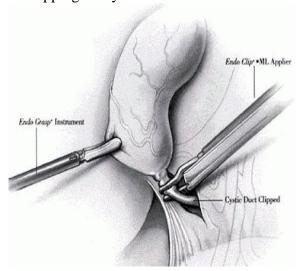


5. Cystic artery is divided by hook scissors

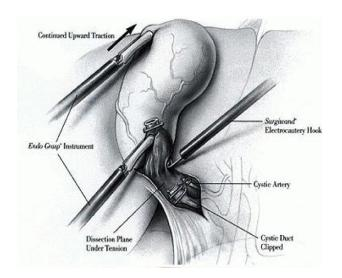
2. Use Grasper to expose the triangle of Callot

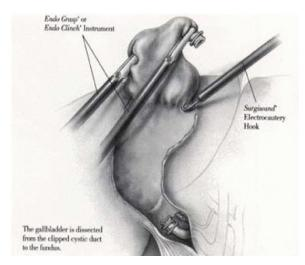


4. Clipping of Cystic Duct



6. The gallbladder is dissected from the clipped cystic duct to the fundus





7. Dissection of Gallbladder from Liver Bed

